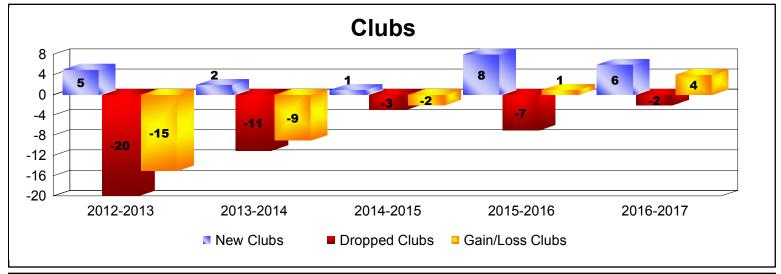
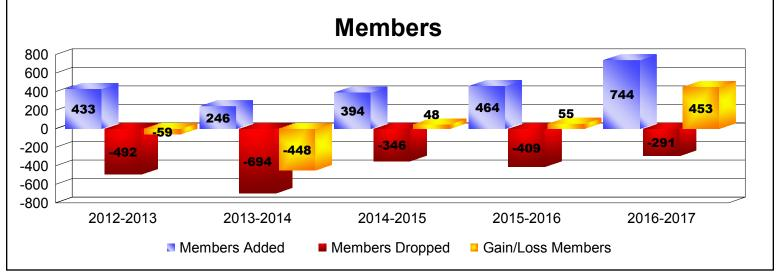
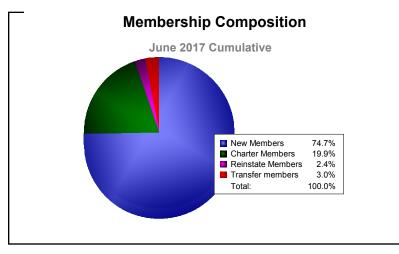
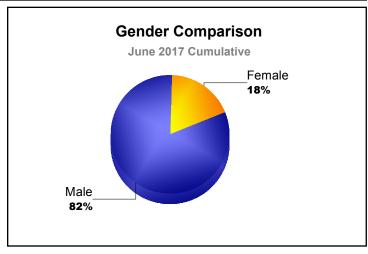
District 305 N1 As of June 2017 Cumulative

Year	New Clubs	Dropped Clubs	Gain/ Loss Clubs	New Members	Charter Members	Reinstate Members	Transfer Members	Total Member Added	Total Members Dropped	Gain/ Loss Members
2012-2013	5	-20	-15	243	108	69	13	433	-492	-59
2013-2014	2	-11	-9	143	79	24	0	246	-694	-448
2014-2015	1	-3	-2	300	33	47	14	394	-346	48
2015-2016	8	-7	1	252	185	15	12	464	-409	55
2016-2017	6	-2	4	556	148	18	22	744	-291	453
Average	4	-9	-4	299	111	35	12	456	-446	10









MBR0065 Page 1 of 1 7/21/2017 12:50:08PM